TSX-V: STRM

EXPLORATION

Canadian High-Grade Gold Exploration

Q1/2024

Forward Looking Statements

This presentation may contain "forward-looking statements." These forward-looking statements are made as of the date of the PowerPoint presentation and Storm Exploration Inc. ("Storm" or the "Company") does not intend, and does not assume any obligation, to update these forwardlooking statements. Forward-looking statements include, but are not limited to, statements with respect to the timing and amount of estimated future exploration, success of exploration activities, expenditures and requirements for additional capital.

Forward-looking statements involve known and unknown risks, uncertainties and other factors which may cause the actual results, performance or achievements of the Company to be materially different from any future results, performance or achievements expressed or implied by the forward-looking statements. Such factors include, among others, risks related to actual results of current exploration activities; changes in project parameters as plans continue to be refined; the ability to enter into joint ventures or to acquire or dispose of property interests; future prices of mineral resources; accidents, labour disputes and other risks of the mining industry; ability to obtain financing; and delays in obtaining governmental approvals or financing.

Unless otherwise indicated, Bruce Counts, P.Geo, President, CEO, & Director of Storm Exploration Inc. and a Qualified Person under National Instrument 43-101, has reviewed and is responsible for the technical information contained in this presentation.



The Value Proposition

Four district scale gold projects in a tier 1 jurisdiction: NW Ontario, Canada

Drill-confirmed high-grade gold targets with geological similarities to known economic deposits

Experienced technical & capital markets team

Best-in-class gold fund managers as committed financial partners providing durational capital

Drilling planned for end of Q1/2024



Corporate Structure



SHARE STRUCTURE		MAJOR SHAREHOLDERS	
Shares Outstanding	41,632,685	Retail 27%	HNW / Family Office 34%
Warrants (w.a. \$0.36)	10,007,246		Office 3476
Options (w.a. \$0.48)	4,108,750		
Share Price	\$0.05		
Market Cap	\$2.0M	Institutions 29%	Management/ Advisors 10%











RO

Experienced Leadership

Management & Directors

Bruce Counts: President, CEO & Director Dwight Walker: CFO & Corporate Secretary Lon Shaver: Director Michael Sweatman: Director Joanne Price: Director

Advisors & Consultants

Dr. Rob Carpenter: Technical Advisor John Williamson: Technical Advisor Rahim Kassim-Lakha: Corp. Development Advisor Harvey Yesno: First Nations Advisor Allison Rippin-Armstrong: ESG Advisor





Responsible ESG

First Nations

Our Ontario projects are within the traditional territory of three First Nations: Eabametoong, Naicatchewenin and Nigigoonsiminikaaning. Storm Exploration is working with First Nations leadership on Exploration Agreements that will benefit both parties.

Social & Environmental Responsibility

Storm Exploration aims to uphold the highest standards in environmental and social responsibility. This includes input from and participation of local communities in the exploration process.

Corporate Governance

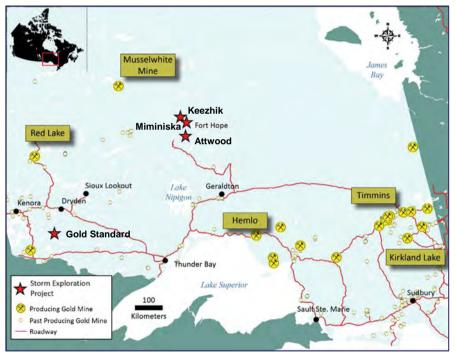
Good corporate governance is critical to success. Storm Exploration seeks to foster investor, stakeholder and rightsholder confidence by adopting policies that ensure the highest level of corporate integrity and business ethics.



Gold Camps of Ontario, Canada



Home to +200Moz of gold production



Historic Gold Camps

Timmins-Porcupine:	+67Moz
Kirkland Lake:	+42Moz
Red Lake:	+30Moz
Hemlo:	+21Moz

Fort Hope Area

Greenstone belt with the potential to host a major gold camp

Targeting banded iron formation ("BIF") hosted gold deposits similar to the Musselwhite Mine

Gold Standard

High-grade gold and base metal potential

Gold Standard Property



Early-Stage Property with a History of High-Grade Gold Production

Worked by the Old Timers

Historical gold mining: 1900 - 1903 Reported mine grades of >50 g/t Au Base metal exploration 1969 - 1971

The Gold Opportunity

Three historical small-scale mines underscore prospectivity

Area of gold mining never drilled

The Base Metal Opportunity

Extensive conductivity anomaly suggests large VMS system

Cu/Zn mineralization noted in historical drill-hole never assayed

Road accessible



Gold Standard Property

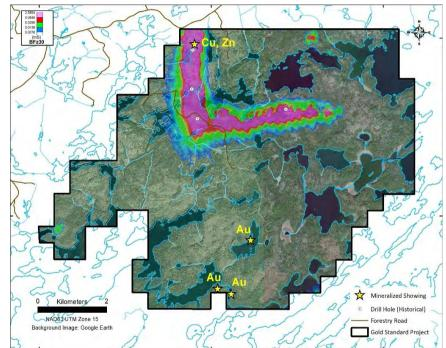
Early-Stage Property with a History of High-Grade Gold Production

Work Completed

- ✓ Assays up to 166 g/t Au from grab samples collected from historical workings
- ✓ Geochemical samples collected over historical gold workings
- ✓ Detailed airborne EM survey completed over property
- ✓ MOU signed with Naicatchewenin & Nigigoonsiminikaaning First Nations

Next Steps

VMS target definition Exploratory drilling of VMS target





Fort Hope Gold Projects

District Scale Potential

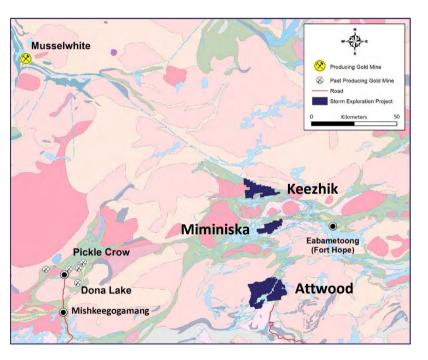
Strategic acquisitions in the Miminiska-Fort Hope greenstone belt

1. Purchasing a 100% interest in the 2 most advanced projects in the belt:

Miminiska – high-grade gold in BIF with similarities to Lupin

Keezhik – numerous drill-confirmed high-grade gold discoveries

 Grassroots Attwood Project acquired through staking with gold and base metal potential





BIF Hosted Gold Deposits

What makes BIF hosted gold deposits attractive?

Multimillion ounce potential

High-grade / high-margin deposits

Notable BIF Hosted Gold Deposits

Deposit	Size	Avg. Grade
Homestake	+42Moz	8.4g/t
Meliadine	+10Moz	7.1g/t
Musselwhite	+6Moz	5.3g/t
Lupin	+3Moz	9.1g/t
Madsen – Red Lake	+2Moz	8.9g/t
Pickle Crow	+1Moz	16.1g/t



Miminiska Project



Fertile for BIF hosted gold deposits

Prospective Ground

Two drill-confirmed high-grade Au prospects: Miminiska & Frond

Numerous surface showings

Limited exploration

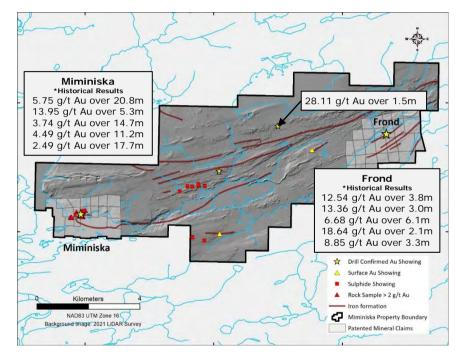
Extensive un-tested BIF

Next Steps

Continued drilling at Miminiska Prospect

Develop geological model for Frond Prospect

Survey property with airborne EM to develop targets for follow-up sampling and potential drilling

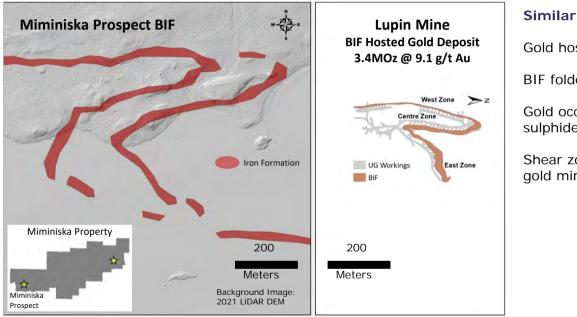


* Historical results have not been independently verified by Storm Exploration; and, there is no guarantee that the Company can reproduce the results in whole or in part. Potential investors should not rely on these historical results when making an investment decision

Miminiska Prospect



Z-Fold Structures with Multi-Million-Ounce Potential



Similarities to Lupin

Gold hosted in BIF

BIF folded into "Z"

Gold occurs with sulphide minerals

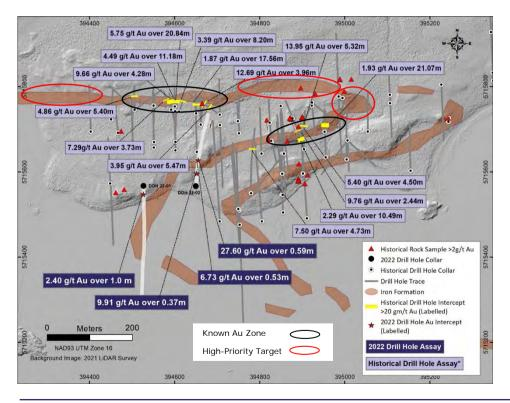
Shear zones control gold mineralization

Miminiska Prospect

EXPLORATION



Historical Drilling Provides Proof of Concept



2022

Three untested highpriority zones identified with ground geophysics

Expand and extend zones of known mineralization laterally and vertically

Next Steps

Drill to expand areas of known mineralization

Drill untested high-priority targets

14

Keezhik



Multi-million Ounce Discovery Potential

Select historical results*

Zone	Sample Type	Interval (m)	Au (g∕t)
KL-12	Core	2.0	16.2
KL-12A	Core	0.6	47.7
KL-12B	Core	1.3	25.8
KL-18	Core	3.0	9.8

Numerous high-grade Au prospects Limited exploration since 1980's

Work Completed

- ✓ Airborne Mag & LiDAR surveys
- ✓ Geochemical sampling

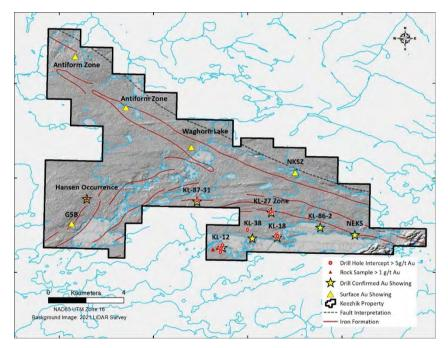
Next Steps

STORM

EXPLORATION

Airborne EM survey

Exploratory drilling



* Historical results have not been independently verified by Storm Exploration; and, there is no guarantee that the Company can reproduce the results in whole or in part. Investors should not rely on these historical results when making an investment decision

Attwood



Grassroots Property with Precious and Base Metal Potential

Prospective Ground

100% owned project

No Royalty

No exploration since 1970's

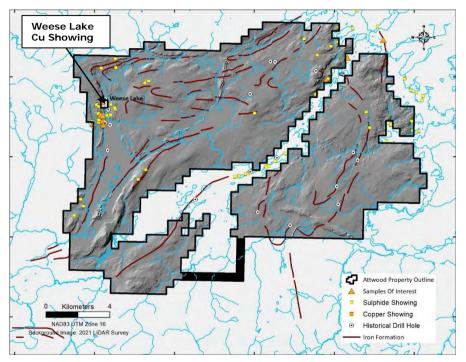
Less than 20 historical drill holes Within 5km of all-weather road

Work Completed

✓ Airborne Mag & LiDAR surveys

Next Steps

Airborne EM survey Prospecting / Soil Sampling Exploratory drilling



Key Reasons to Buy

- ✓ Storm Exploration is exploring for multi-millionounce gold deposits in NW Ontario
- Management & Advisors has a track record of creating value through discovery
- Exceptional list of supportive shareholders
- Projects with extensive gold showings: drillconfirmed and high-grade
- ✓ Clear path to adding value in the near-term
- ✓ Attractive market capitalization ~\$2.0M





info@stormex.ca

+1 (604) 506-2804

Stormex.ca TSX-V: STRM